

Fortress Transportation and Infrastructure Investors LLC

Raymond James 39th Annual Institutional Conference March 2018



Disclaimers

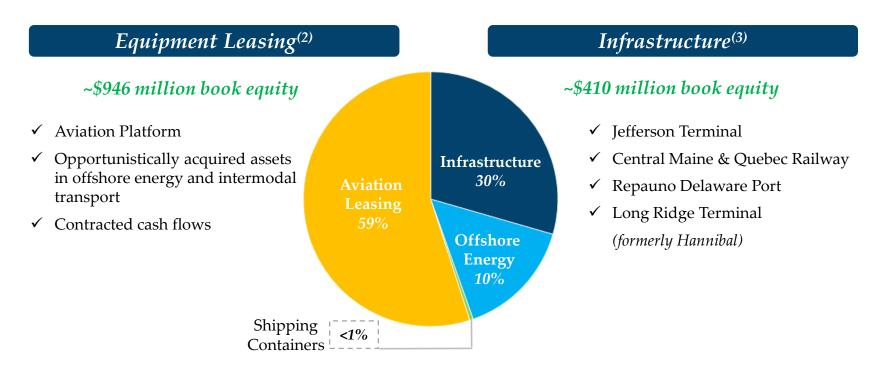
- IN GENERAL. This disclaimer applies to this document and the verbal or written comments of any person presenting it. This document, taken together with any such verbal or written comments, is referred to herein as the "Presentation."
- FORWARD-LOOKING STATEMENTS. Certain statements in this Presentation may constitute "forward-looking statements" within the meaning of the Private Securities Litigation Reform Act of 1995, of Fortress Transportation and Infrastructure Investors LLC (referred to in this Presentation as "FTAI," the "Company," or "we"), including without limitation, ability to achieve key investment objectives, expansion and growth opportunities, pipeline activity and investment of existing cash, ability to successfully close deals for which we have LOIs, actual results as compared to annualized data, expectations regarding additional FAD and/or EBITDA from investments, growth of Jefferson Terminal and CMQR, future development, use and permitting of Hannibal and Repauno, whether equipment will be able to be leased including vessels within our Offshore Energy segment, management's expectations regarding the container leasing market, completion of new infrastructure at Jefferson Terminal, bank borrowings and future debt and leverage capacity, financing activities and other such matters. These statements are based on management's current expectations and beliefs and are subject to a number of trends and uncertainties that could cause actual results to differ materially from those described in the forward-looking statements, many of which are beyond our control. FTAI can give no assurance that its expectations will be attained. Accordingly, you should not place undue reliance on any forward-looking statements made in this Presentation. For a discussion of some of the risks and important factors that could affect such forward-looking statements, see the sections entitled "Risk Factors" and "Management's Discussion and Analysis of Financial Condition and Results of Operations" in the Company's most recently filed annual reports on Form 10-K and quarterly reports on Forms 10-Q (when available), which are included on the Company's website (www.ftandi.com). In addition, new risks and uncertainties emerge from time to time, and it is not p
- PAST PERFORMANCE. Past performance is not a reliable indicator of future results. Annualized data is presented for illustrative purposes only and should not be considered indicative of future performance or actual results for any period.
- NO OFFER; NO RELIANCE. This Presentation does not constitute an offer to sell, or a solicitation of an offer to buy, any security and may not be relied upon in connection with the purchase or sale of any security. Any such offer would only be made by means of formal documents, the terms of which would govern in all respects. You should not rely on this Presentation as the basis upon which to make any investment decision.
- NON-GAAP FINANCIAL INFORMATION. This Presentation includes information based on financial measures that are not recognized under generally accepted accounting principles
 (GAAP), such as Adjusted Net Income, Adjusted EBITDA, and FAD. You should use non-GAAP information in addition to, and not as an alternative to, financial information prepared in
 accordance with GAAP. See Reconciliation and Glossary in the Appendix to this Presentation for reconciliations to the most comparable GAAP measures and an explanation of each of
 our non-GAAP measures. Our non-GAAP measures may not be identical or comparable to measures with the same name presented by other companies.



FTAI Overview

Fortress Transportation and Infrastructure Investors (NYSE: FTAI) owns and operates high quality transportation and infrastructure assets

- Diversified portfolio across the aviation, energy, intermodal transport and rail sectors
- Key investment objectives⁽¹⁾:
 - o Combine *income & growth* through a mix of equipment & infrastructure
 - o Pay a *stable & growing* dividend





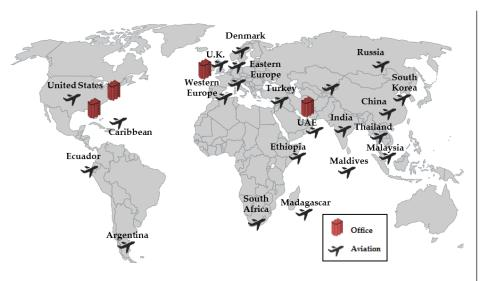
²⁾ Equipment Leasing business is comprised of Aviation Leasing, Offshore Energy, and Shipping Containers segments. Book equity is calculated as total equity less non-controlling interest in equity of consolidated subsidiaries as of December 31, 2017.

³⁾ Infrastructure business is comprised of Jefferson Terminal, Ports & Terminals, and Railroad segments. Book equity is calculated as total equity less non-controlling interest in equity of consolidated subsidiaries as of December 31, 2017.



Aviation: A Differentiated Model – Engines the Key!⁽¹⁾

Engines and Aircraft for Dividend Coverage



Aviation Leasing

- 48 passenger aircraft
- **110** commercial jet engines
- Shareholders' equity of \$803.6 million





- Engine leasing core competency
- Annualized Adjusted EBITDA⁽²⁾ is 25.6% of equity.
- No debt on portfolio
- Approximately \$180.0 million of LOIs at the end of 4Q 2017
- Team, capital structure, focus = sustainable advantage – becoming a brand



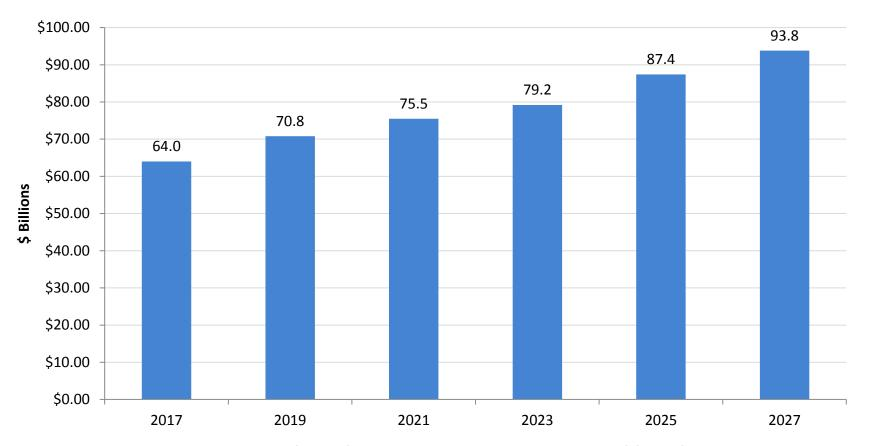


1) As of December 31, 2017.

²⁾ Adjusted EBITDA is a non-GAAP measure. Annualized Adjusted EBITDA is Annualized Adjusted EBITDA Return on Equity excluding gain on sale of assets, for Q4 2017. Annualized data is presented for illustrative purposes only, and should not be considered indicative of future performance or actual results for any period. Please refer to the Aviation Leasing Historical Returns and Reconciliation of Non-GAAP Measures sections, included in the Appendix of the Company's Q4 2017 Earnings Supplement posted on the Company's website, for a reconciliation to the most comparable GAAP measure.

FTAI Target Aviation Market Forecast

10 Year Forecast



These projections are based on the sums of values of the A320, 737, 747, 757, and 767 passenger aircraft families forecasted at 2.0% inflation.

- A320 Family and 737NG Family Target Market: 12-20 years
- 767, 757, 747-400 Target Market: 12-25 years



Existing Infrastructure Investments

Assets with multiple growth avenues



Jefferson Terminal

- Terminal in Beaumont, Texas, one of North America's largest crude oil refining regions
 - Currently handles crude, ethanol and refined products destined for Mexico
 - Located near 6 major refineries with 2.2 mm b/d capacity
- Strategically located to serve the Gulf coast with international export capabilities
 - Rare Class I rail connectivity (UP, BNSF, KC)
- Sole handler of liquid hydrocarbons in Beaumont



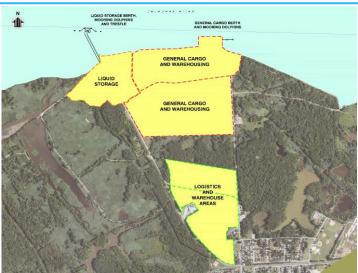
CMQR

- Short line railroad from Montreal to Maine
- Acquired out of bankruptcy
 - 480 miles of owned track
 - ~25,000 annual carloads
- Improving undermanaged assets
- Experienced management team driving organic growth
- Evaluating industrial development opportunities along the railroad



Additional Infrastructure Opportunities

Assets under development



Repauno Port

- 1,630 acre deep-water seaport and logistics hub
- On the Delaware River near Philadelphia
- Active industrial market
 - Liquid storage logistics and warehouse facility
 - Water Depth: 40'
 - Rail connectivity to Conrail
 - Access to I-295 / I-95



Long Ridge Energy Terminal

- 1,660 acre industrial port and rail facility
- Heart of the Marcellus and Utica
 - Currently dry bulk storage and logistics facility
- Existing site infrastructure, connectivity, and access to low-price gas
- Permitting 485 MW gas-fired power plant
- Potential for NGL logistical facility and integration with Repauno



Capital Structure & Financing Strategy

- Conservative approach to leverage
 - Leverage of approximately 40%⁽¹⁾ of total capital with longer term objective not to exceed 50%
 - Significant additional leverage capacity⁽²⁾
- Total book value attributable to FTAI shareholders is approximately \$1.0 billion, or \$12.49 per share⁽³⁾

(\$s in millions)	December 31, 2017
Cash & Cash Equivalents	\$59_
Total Debt(4)(5)	\$703_
Shareholders' Equity	\$947
Non-controlling Interest	88
Total Equity	\$1,035
Total Capitalization	\$1,738_
Debt/Total Capital	40.5%

¹⁾ As of December 31, 2017

²⁾ Based on management's current views and estimates. Significant additional leverage capacity refers to our belief that we have the ability to access additional non-equity capital through an array of sources, including, but not limited to, our ability to obtain corporate debt. Our ability to access corporate debt is subject to a number of factors, including market conditions, company performance and the willingness of lenders to lend to us. For the avoidance of doubt, we do not currently have committed unused financing in place, and we cannot assure you that we will be able to obtain corporate debt on attractive terms or at all. Please see "Disclaimers" at the beginning of the Presentation.

³⁾ Book value per share calculation based on \$947.1mm Shareholders' Equity divided by 75.8mm shares outstanding at December 31, 2017.

⁴⁾ Total debt is net of approximately \$11.4mm of deferred financing costs; gross debt outstanding was \$714.7mm at December 31, 2017.

⁵⁾ Includes additional \$100.0mm senior notes issued in December 2017.

FTAI: Summary⁽¹⁾

- 1. Aviation: Growing portfolio generating significant contracted cash flow to cover dividend.
- **2. Infrastructure**: Attractive, well located, North American port and railroad terminals with multiple opportunities to grow over many years.

T7 1	
Val	110t1011
v ui	luation

	2017 Dividend Yield Sensitivity			
	10.0%	7.5%	5.0%	
Implied Stock Price	\$13.20	\$17.60	\$26.40	
% Change ⁽²⁾	-19%	8%	63%	

	Book Value Multiple Sensitivity ⁽³⁾		
	2.0x	1.5x	1.0x
Implied Stock Price	\$25.98	\$19.48	\$13.00
% Change ⁽²⁾	60%	20%	-20%











- (1) As of March 5, 2018. For illustrative purposes only. This presentation does not constitute a recommendation or offer to purchase or sell shares of FTAI. Please see "Disclaimers" at the beginning of this presentation.
- (2) Compared against March 5, 2018 stock price of \$16.24.
- (3) Book Value reflects equity issuance of 7.0mm shares in January 2018.